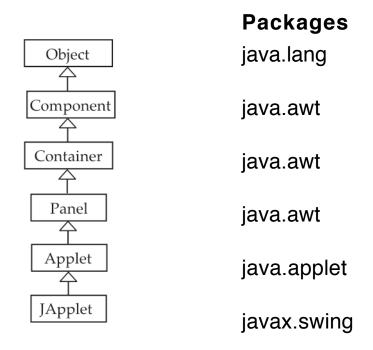
Applets

Applets are defined as subclasses of the class

- Applet in the package java.applet or
- JApplet in the package javax.swing.

Class Hierarchy



An applet object is instantiated and controlled by a web browser, such as Firefox, Safari, Netscape Navigator, Mozilla, or Internet Explorer, or by appletviewer, a program provided in the Java SDK.

Main Methods

- May be overridden to define behavior.
- Most are not called explicitly; a browser or appletviewer calls them.
- Includes methods that allows us to draw on the surface of the applet.

public void init()

- Called when the applet is first loaded.
- Put initialization code here (what you would normally do in a constructor in an application).

public void stop()

- Called when browser leaves the page containing the applet.
- Override to "suspend" threads running in the applet.

public void start()

- Called when browser visits or re-visits the page.
- Override to "resume" suspended threads.

public void destroy()

- Called when applet is unloaded.
- Override to free resources.
- Always called.

Two Ways to Draw on an Applet

Old Way

Override the *paint* method from Component to describe the surface of the applet.

public void paint(Graphics g)

- A Component method called when applet starts and whenever the applet needs to be redisplayed (forced by calling the method *repaint*).
- This method determines the appearance of the applet, which is a panel.

Note: *repaint* calls the method *update*, which paints the background color on the surface and then calls *paint*, passing the current graphics context object *g*.

New Way

Put a JPanel on the JApplet's contentPane and override *paintComponent* to draw on the panel.

public void paintComponent(Graphics g)

- A JComponent method called when applet starts and whenever the applet needs to be redisplayed (forced by calling the method *repaint*).
- This method determines the appearance of the panel on the applet.

Next two methods are called explicitly

public void showStatus(String message)

- Print a message at bottom of applet in the status window.
- Useful for debugging.

public boolean isActive()

Tells whether applet is currently running.

HTML: Applet Tags

```
html = HyperText Markup Language
```

html (xhtml) Code

Other Attributes Inside applet Tag

```
codebase="DCSwing" vspace, hspace, align, name
```

Parameters: Between <object> and </object>

```
<param name="first" value="cat and the hat"/>
<param name="second" value="222"/>
<param name="color" value="blue"/>
```

Method in Applet

public String getParameter(String name)

Example: A Digital Clock

This applet acts as a digital clock, showing the current time with the format *hh:mm:ss*. The applet is a thread that sleeps for a second and then reports the time obtained from a Calendar object.

When the web page containing the applet is replaced by another page, the *stop* method is called and it sets a variable to **null** so that the thread ends its run method and dies.

The start method creates a new thread and makes it runnable.

```
import java.awt.*;
import javax.swing.*;
import javax.util.Calendar;

public class DigitalClock extends JApplet implements Runnable {
    private Thread clockThread = null;
    private Font font = new Font("Monospaced", Font.BOLD, 132);
    private Color color = Color.green;
    private ClockPanel clockPanel;

    public void init()
    {
        clockPanel = new ClockPanel();
        getContentPane().add(clockPanel);
        clockPanel.setBackground(Color.cyan);
        String param = getParameter("color");
```

```
if ("red".equals(param)) color = Color.red;
   else if ("blue".equals(param)) color = Color.blue;
   else if ("yellow".equals(param)) color = Color.yellow;
   else if ("orange".equals(param)) color = Color.orange;
   else color = Color.green;
}
public void start()
   if (clockThread == null)
   {
       clockThread = new Thread(this);
       clockThread.start();
}
public void stop()
{
   clockThread = null;
public void run()
{
   while (Thread.currentThread() == clockThread)
   {
       clockPanel.repaint();
       try
           Thread.sleep(1000);
       catch (InterruptedException e) { break; }
   }
}
```

```
class ClockPanel extends JPanel
{
   public void paintComponent(Graphics g)
       super.paintComponent(g);
       Calendar calendar = Calendar.getInstance();
   // calendar is an instance of java.util.GregorianCalendar
       int hour = calendar.get(Calendar.HOUR_OF_DAY);
       int minute = calendar.get(Calendar.MINUTE);
       int second = calendar.get(Calendar.SECOND);
       g.setFont(font);
       g.setColor(color);
       String time = hour + ":" + minute/10 + minute%10 +
                              ":" + second/10 + second%10;
       g.drawString(time, 15, 160);
       showStatus(time);
   }
}
```

When the stop method of DigitalClock is called, it changes the instance variable *clockThread* to **null** so that when the **while** loop in the run method tests

Thread.currentThread() == clockThread, the loop is completed and the run method terminates putting the thread into the "dead" state.

HTML for DigitalClock

Source DigitalClock.java

```
clock.html
HTML Code
  <?xml version="1.0" encoding="UTF-8"?>
  <html>
                        <!-- clock.html -->
     <head>
        <title> Digital Clock Applet </title>
     </head>
     <body style="background-color:cyan">
        <h1> The Swing Digital Clock Applet</h1>
        >
           <object classid="java:DigitalClock "</pre>
                    data="DigitalClock.class"
                    codebase="DigitalClock"
                    codetype="application/java"
                    width="680" height="280">
              Your browser cannot handle a Swing applet.
              <param name="color" value="blue"/>
           </object>
        </body>
  </html>
```

Put *clock.html* and a directory DigitalClock in the same directory and place DigitalClock.class in the folder DigitalClock.

Execute applet in the Java SDK using

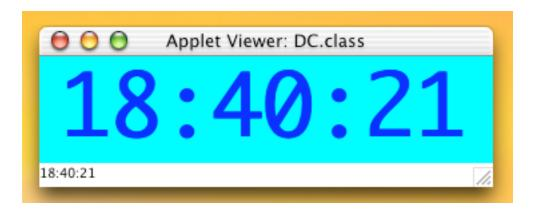
% appletviewer clock.html

The HTML code may have to be altered for the applet viewer.

Alternatively

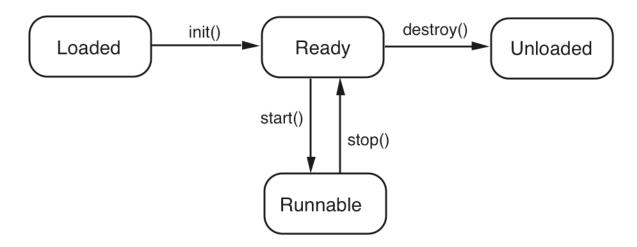
You may open the html file using a web browser such as Opera, Internet Explorer, or Mozilla.

Snapshot



Note the time printed by showStatus at the bottom of window.

Applet Lifecycle



Security Restrictions

Applets are forbidden certain capabilities, depending their origin and what software is executing them.

Action	Browser from Net	Browser from local disk	Applet- viewer	Application
Read local file	No	No	Yes	Yes
Write local file	No	No	Yes	Yes
Delete file	No	No	No	Yes
Read user.name	No	Yes	Yes	Yes
Connect to server	Yes	Yes	Yes	Yes
Connect to other host	No	Yes	Yes	Yes
Load Java library	No	Yes	Yes	Yes
Call exit	No	No	Yes	Yes
Create pop-up window	Yes	Yes	Yes	Yes